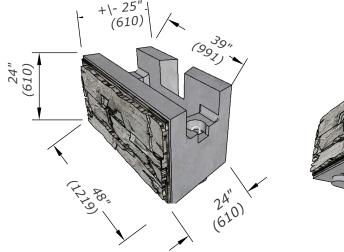
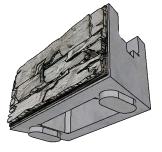


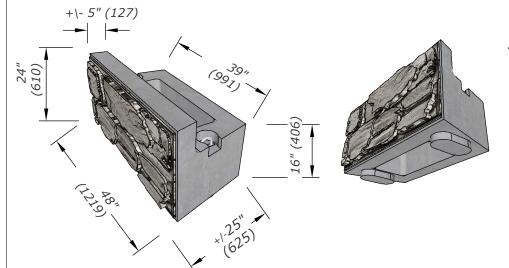
UNIT SPECIFICATIONS GUIDE





STANDARD BLOCK

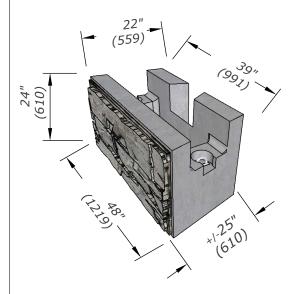
^{*}Face width will vary depending on face textures (check with local producer)



TOP BLOCK

Height	24"	610mm
Depth	+\-25"	+/- 635mm
Face Width	48"	1219mm
Back Width	39"	991mm
Weight	1220 lbs	553 Kgs
Volume Voids	6.1 ft3	0.17 m3
Gravel Fill Weight	2003 lbs	909 Kgs
Face Area	8 sq ft	0.745 m2
Batter/Setback	4.5 / 2.4	/ 0 deg

^{*}Face width will vary depending on face textures (Check with local producer)



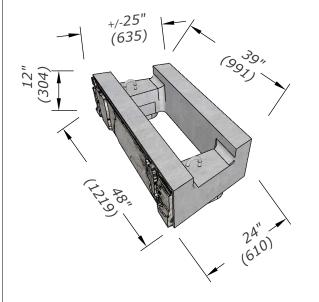


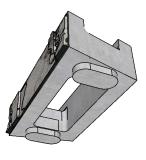
BASE BLOCK

Height	24"	610mm
Depth	+/-25"	+/-635mm
Face Width	48"	1219mm
Back Width	38"	991mm
Weight	1325 lbs	602 Kgs
Volume Voids	6.1 ft3	0.17 m3
Gravel Fill Weight	2130 lbs	966 Kgs
Face Area	8 sq ft	0.745 m2
Batter/Setback	4.5 / 2.4	/ 0 deg
(check with local produc	cer)	

*Face Style Varies Check with local producer / Weights and dimmensions are nominal Assumption: Concrete = 143 pcf (22.5 Kn/m3) / Aggregate 110 pcf (5.267)

The user is responsible for the final design and use of the CornerStone® products. All drawings, illustrations, and text are accurate to the best of our knowledge but a qualified engineer shall do the analysis and structural design for all aspects of the segmental retaining wall project. The sole responsibility of the suitability of the products or information in this manual lies with the

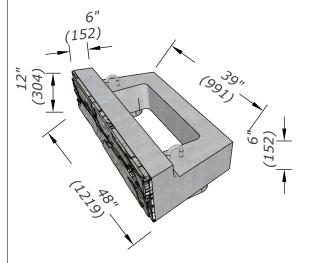


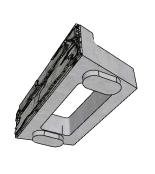


STANDARD BLOCK

12"	305mm
+/-25"	+/-635mm
48"	1219mm
39"	991mm
750 lbs	340 Kgs
3.15 ft3	0.09 m3
1080 lbs	490 Kgs
	39" 750 lbs 3.15 ft3

^{*}Face width will vary depending on face textures (Check with local producer)

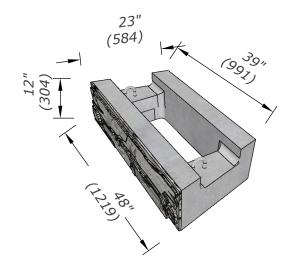


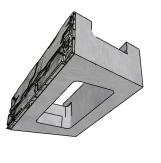


TOP BLOCK

Height	12"	305mm
Depth	+/-25"	+/-635mm
Face Width	48"	1219mm
Back Width	39"	991mm
Weight	687 lbs	312 Kgs
Volume Voids	3.15 ft3	0.09 m3
Gravel Fill Weight	1001 lbs	454 Kgs

^{*}Face width will vary depending on face textures (Check with local producer)





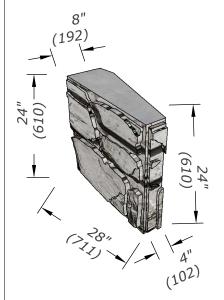
BASE BLOCK

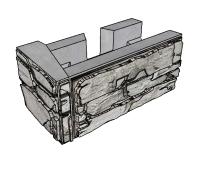
Height	12"	305mm
Depth	+/-25"	+/-635mm
Face Width	48"	1219mm
Back Width	39"	991mm
Weight	725 lbs	328 Kgs
Volume Voids	3.15 ft3	0.09 m3
Gravel Fill Weight	1060 lbs	481 Kgs

^{*}Face width will vary depending on face textures (Check with local producer)

The user is responsible for the final design and use of the CornerStone® products. All drawings, illustrations, and text are accurate to the best of our knowledge but a qualified engineer shall do the analysis and structural design for all aspects of the segmental retaining wall project. The sole responsibility of the suitability of the products or information in this manual lies with the

^{*}Face Style Varies Check with local producer / Weights and dimmensions are nominal Assumption: Concrete = 143 pcf (22.5 Kn/m3) / Aggregate 110 pcf (5.267)

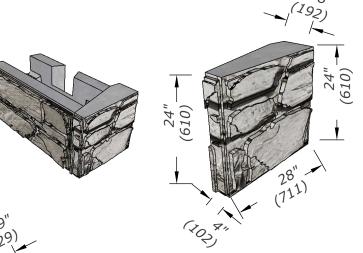




LEFT END

Height	24"	610mm
Depth	8"	203mm
Narrow Width	48"	1219mm
Weight	340 lbs	154 Kgs
Face Area	4.66 sq2	0.434 m2

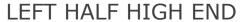
*Face width will vary depending on face textures (Check with local producer)



RIGHT END

Height	24"	610mm
Depth	8"	203mm
Narrow Width	48"	1219mm
Weight	340 lbs	154 Kgs
Face Area	4.66 sq2	0.434 m2

*Face width will vary depending on face textures (Check with local producer)



Height	12"	305mm
Depth	9"	229mm
Narrow Width	4"	102mm
Weight	340 lbs	154 Kgs
Face Area	2.33 sq2	0.217 m2

*Face width will vary depending on face textures (Check with local producer)

RIGHT HALF HIGH END

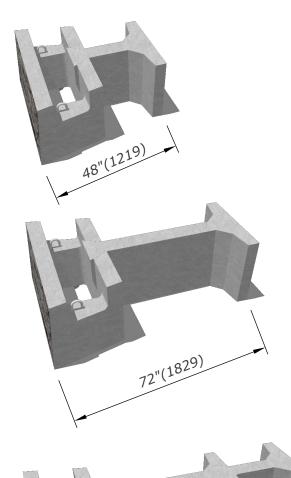
Height	12"	305mm
Depth	9"	229mm
Narrow Width	4"	102mm
Weight	340 lbs	154 Kgs
Face Area	2.33 sq2	0.217 m2

*Face width will vary depending on face textures (Check with local producer)

The user is responsible for the final design and use of the CornerStone® products. All drawings, illustrations, and text are accurate to the best of our knowledge but a qualified engineer shall do the analysis and structural design for all aspects of the segmental retaining wall project. The sole responsibility of the suitability of the products or information in this manual lies with the

(102)

^{*}Face Style Varies Check with local producer / Weights and dimmensions are nominal Assumption: Concrete = 143 pcf (22.5 Kn/m3) / Aggregate 110 pcf (5.267)

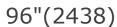


48"(1219)

Height	24"	610mm
Depth	48"	1219mm
Face Width	48"	1219mm
Back Width	39"	991mm
Weight	1920 lbs	870 Kgs
Volume Voids	18.2 ft3	0.511m3
Gravel Fill Weight	3925 lbs	1780kg

72"(1829)

Height	24"	610mm
Depth	72"	1829mm
Face Width	48"	1219mm
Back Width	39"	991mm
Weight	2220 lbs	1006 Kgs
Volume Voids	31.9 ft3	0.894m3
Gravel Fill Weight	5732 lbs	2600 Kg
•		•



Height	24"	610mm
Depth	96"	2438mm
Face Width	48"	1219mm
Back Width	39"	991mm
Weight	2795 lbs	1267 Kgs
Volume Voids	45.4 ft3	1271m3
Gravel Fill Weight	7789 lbs	3533 Kg



Height	24"	610mm
Depth	120"	3048mm
Face Width	48"	1219mm
Back Width	39"	991mm
Weight	3098 lbs	1405 Kgs
Volume Voids	54.8 ft3	1.534m3
Gravel Fill Weight	9126 lbs	4139 Kg

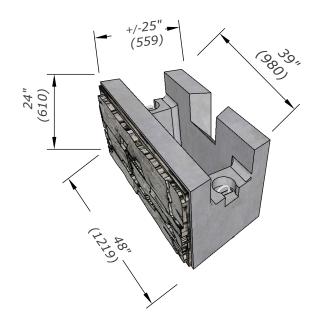
*All face widths will vary depending on face textures (Check with local producer)

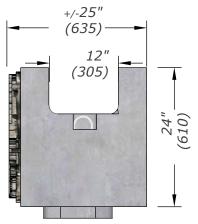
*Face Style Varies Check with local producer / Weights and dimmensions are nominal Assumption: Concrete = 143 pcf (22.5 Kn/m3) / Aggregate 110 pcf (5.267)

120"(3048)


96"(2438)

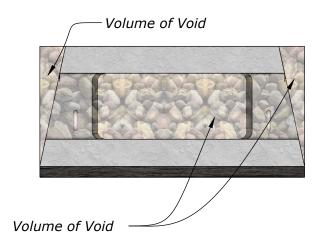
The user is responsible for the final design and use of the CornerStone® products. All drawings, illustrations, and text are accurate to the best of our knowledge but a qualified engineer shall do the analysis and structural design for all aspects of the segmental retaining wall project. The sole responsibility of the suitability of the products or information in this manual lies with the



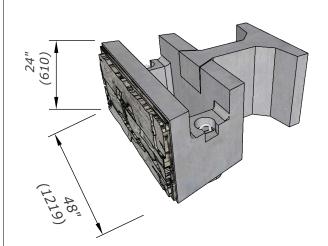


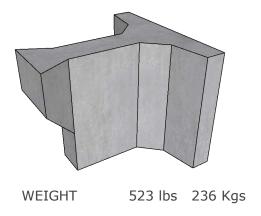
*Face width will vary depending on face textures (Check with local producer)

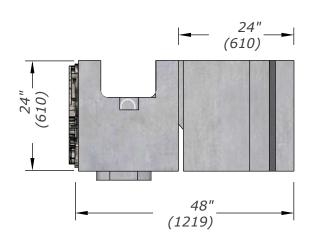


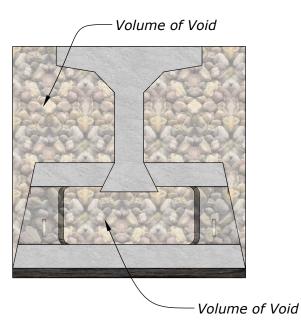


Unit Specifications Height Depth Face Width Back Width Face Area Setback Weight Center of Gravity	24" +/- 25" 48" 39" 8 sq ft 4.5 deg 1345 lbs 10.63"	610mm +/- 635mm 1219mm 991mm 0.74 sm 4.5 deg 621 Kg 270 mm	Volume =	9.29 ft3	2.79m3
Aggregate Void Weight Center of Gravity	671lbs 12.8 in	304kg 325mm	Volume =	6.1 ft3	0.172m3
Combined = Unit + A		<u> </u>			
Total Weight Centroid	2150lb 11.4"	975kg 289mm	Equivelant Weight = Volume =	129.9 pcf 15.42 ft3	20kNcm 0.436m3





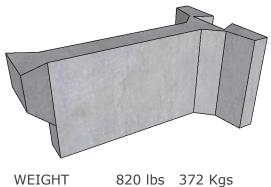


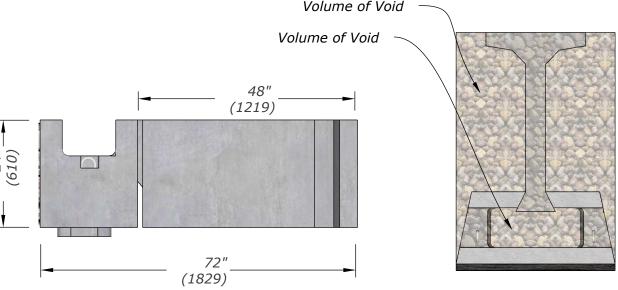


Unit Specifications	5				
Height	24"	610mm			
Depth	48"	1219mm			
Face Width	48"	1219mm			
Back Width	39"	991mm	Volume =	13.16 ft3	0.373m3
Face Area	8 sq ft	0.74 m2			
Setback	4.5 deg	4.5 deg			
Weight	1920 lbs	870 Kg			
Aggregate Void					
Weight	2002 lbs	908kg			
Center of Gravity	26.7 in	678mm	Volume =	18.2 ft3	0.511m3
Combined = Unit +	- Aggregate				
Total Weight	3925 lbs	1780kg	Equivelant Weight =	123.8 pcf	19kNm3
Centroid	23"	584mm	Volume =	31.4 ft3	0.889m3

MagnumStone by CORNERSTONE® Volume of Void Volume of Void

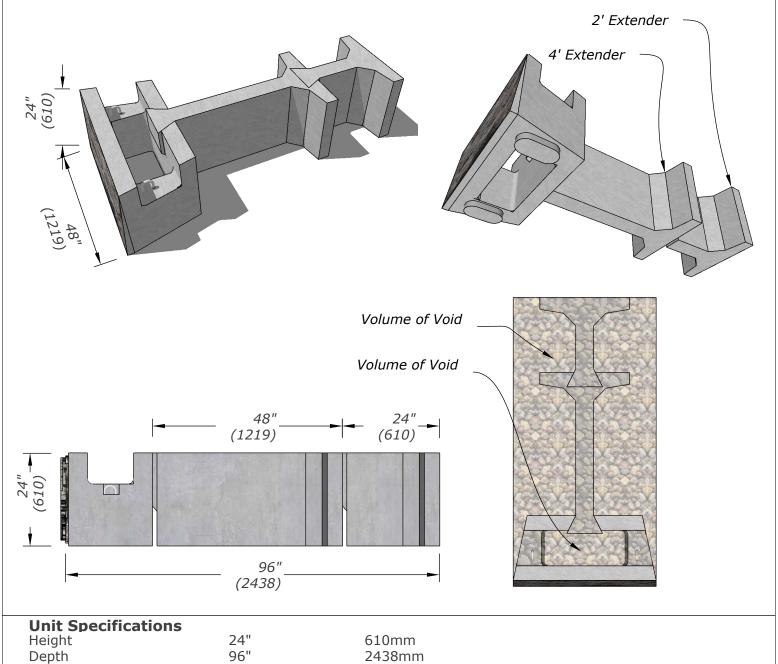






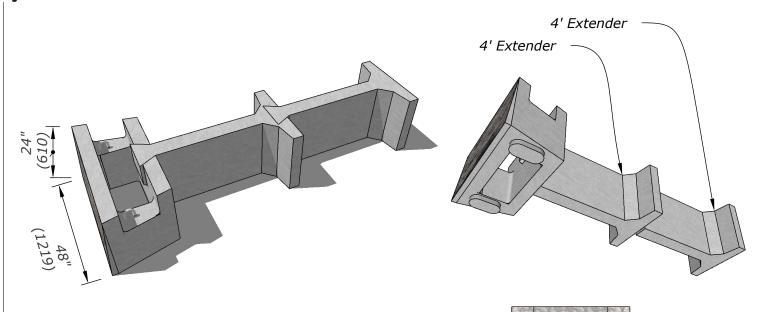
Unit Specifications Height Depth Face Width Back Width Face Area Setback Weight	24" 72" 48" 39" 8 sq ft 4.5 deg 2220 lbs	610mm 1829mm 1219mm 991mm 0.74 m2 4.5 deg 1006 Kg	Volume =	15.16 ft3	0.429m3
Aggregate Void Weight Center of Gravity	3512lbs 39.4 in	1593kg 1001mm	Volume =	31.9 ft3	0.894m3
Combined = Unit + A Total Weight Centroid	Aggregate 5732 lbs 34.8"	2600kg 883mm	Equivelant Weight = Volume =	120.6 pcf 47.10ft3	19kNm3 1.333m3

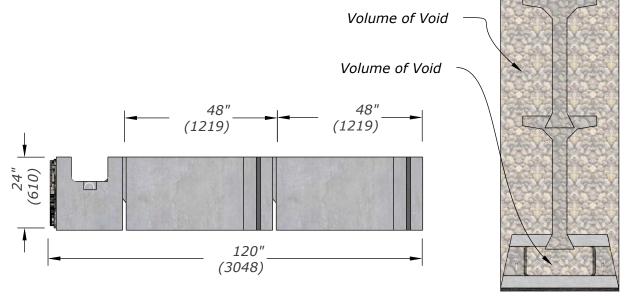




Unit Specifications					
Height	24"	610mm			
Depth	96"	2438mm			
Face Width	48"	1219mm			
Back Width	39"	991mm	Volume =	19.11 ft3	0.541m3
Face Area	8 sq ft	0.74 m2			
Setback	4.5 deg	4.5 deg			
Weight	2795 lbs	1267 Kg			
Aggregate Void					
Weight	4993 lbs	2267kg			
Center of Gravity	52.9 in	1344mm	Volume =	45.4 ft3	1.271m3
Complete and a Unit 1	A				
Combined = Unit +	Aggregate				
Total Weight	7789 lbs	3533kg	Equivelant Weight =	119.8 pcf	19kNm3
Centroid	47.5"	1209mm	Volume =	64.50ft3	1.826m3







Unit Specifications Height Depth Face Width Back Width Face Area Setback Weight	24" 120" 48" 39" 8 sq ft 4.5 deg 3098 lbs	610mm 3048mm 1219mm 991mm 0.74 m2 4.5 deg 1405 Kg	Volume =	21.11 ft3	0.598m3
Aggregate Void Weight Center of Gravity	6028 lbs 69.17 in	2737kg 1757mm	Volume =	54.8 ft3	1.534m
Combined = Unit + Total Weight Centroid	Aggregate 9126 lbs 62.3"	4139kg 1583mm	Equivelant Weight = Volume =	119.2 pcf 75.91ft3	19kNm3 2.149m3